

THE GLENDALE

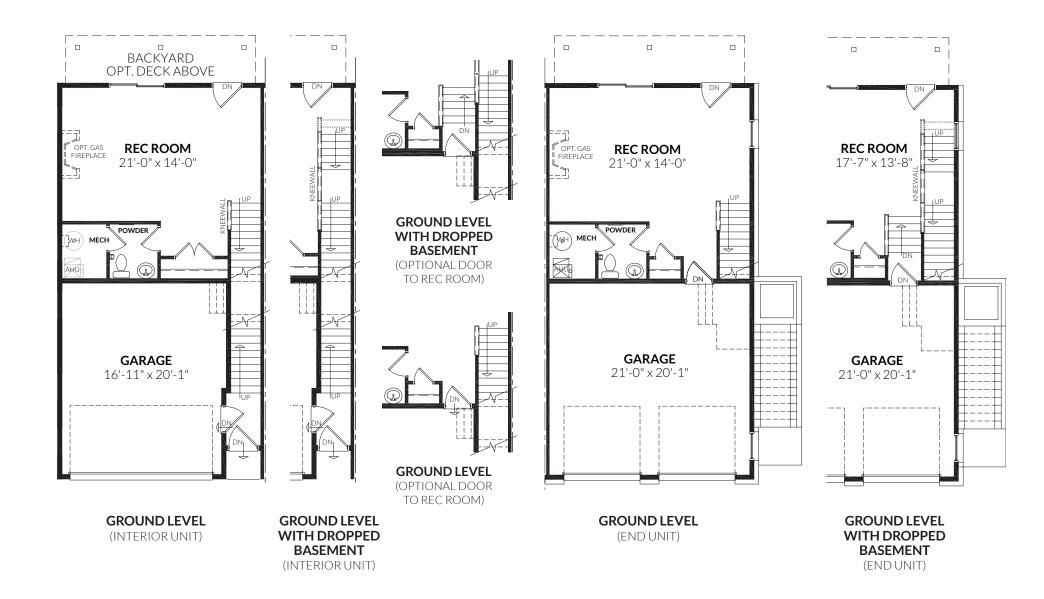
4 BR | 3 FULL BA | 2 HALF BA | 2-CAR GARAGE



CRAFTMARK HOMES

LUXURY URBAN RESIDENCES

Ground Level



First Floor



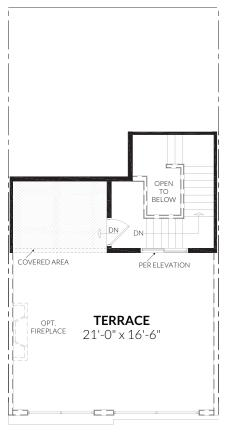
CRAFTMARKHOMES.COM

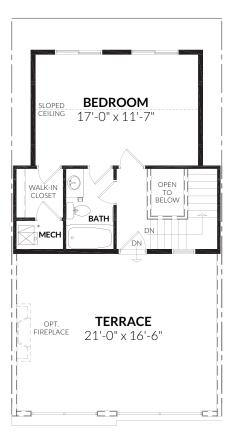
All artist's renderings are concepts, may show optional features and are subject to change without notice. Ask Sales Manager for details.

All floor plans and elevations are approximate and subject to change without notice. Room sizes and window configurations may vary with elevation.

All dimensions noted represent widest point of room. Doors are not to scale and do not reflect actual door sizes.







TERRACE FLOOR (STANDARD)

TERRACE FLOOR WITH OPT. LOFT BEDROOM

CRAFTMARKHOMES.COM



